





AS5039 TEST REPORT

Sliding Door

Azuma Design Pty Ltd





AZUMA TESTING REPORT #AZT0222.13

SLIDING SECURITY SCREEN DOOR

Manufactured By: The Australian Trellis Door Co.
Tested By: Nathan Olsen Date: 1st August 2013
Certified By: Nathan Olsen Date: 1st August 2013
Witnessed By: Rob Irwin Date: 1st August 2013
Details of Door Infill
Manufactured By: The Australian Trellis Door Co.
Type: II
Details of Test Door
Sample Identification: S06 Trellis Door
Size: 2200mm width x 2200mm height
Gap between Door and Mounting Frame Lock Side (mm): Rebate in jamb
Type of Material Used in Mounting Frame: <u>Aluminium</u>
Constructional Description of Test Door: <u>Expandable security door mesh mounted via hanging roller</u>
track system and guided in sill via removable track. Locked together in RH jamb via "slam lock"
system consisting of two slave lock hook type mechanisms.
Azuma Design Pty Ltd Address: 52 Justin Street Smithfield NSW 2164 Australia PH: 61(02)9604 0255
LANGE OF THE PROPERTY OF THE PROPERTY AND A PARTY OF THE PROPERTY OF THE PROPE



Dynamic Impact Test



NATA Accredited Laboratory No: 15147

AZUMA TESTING REPORT #AZT0222.13

SLIDING SECURITY SCREEN DOOR

Check weig	ght of Impact bag: 44.09	kilograms
Drop Heigh	t of Impact bag for 100 J blow: (using formula	$\frac{10204}{W} = h$)
	w = weight of bag in kilograms h = drop height in millimeters	
Observation	<u>ns</u>	
Standard: _	3mm	
Impact 1: _	12mm	
Impact 2: _	15mm	
Impact 3: _	17mm	
Impact 4: _	20mm	
Impact 5: _	22mm	
Result:	PASSED	
Remarks: _	The test sample satisfied the requirements o	f the standard.

Azuma Design Pty Ltd





REMARKS

AZUMA TESTING REPORT #AZT0222.13

SLIDING SECURITY SCREEN DOOR

PASS

FAIL

Lock and Hinge Lever Test

LOCATION

96-9 98 98-9 100 15 90 0 15 E		38 80 33008707	(N)		
TOP LOCK Stage 1	V		47.5	Jamb peeled back.	
TOP LOCK Stage 2	V		1663.7	All lock points remained engaged at 160° rotation.	
BOTTOM LOCK Stage 1	V		68	Jamb peeled back.	
BOTTOM LOCK Stage 2	V		1549	All lock points remained engaged at 160° rotation.	

FORCE

Result:	PASSED			
Remark	ss: The test sample satisf	ied the requirements of	of the standard.	
Note:	Please see iemmy test r	enorts on following r	nages for further detai	a

Azuma Design Pty Ltd





AZUMA TESTING REPORT #AZT0222.13

AZT No:

AZT0222.13

Date of Test:

1st August 2013

Australian Standard:

AS 5039

Customer:

The Australian Trellis Company

Product Tested:

Top lock stage 1

Description of Test:

Mount test specimen into security door test rig. Set up Azuma jemmy test apparatus as specified by AS5041. Attach Azuma force gauge to winch cable and connect to lap top. Wind winch until failure or 90 degrees rotation has been achieved by aparatus.

Record results of test.

Test Equipment Used:

Azuma security door and window grille test rig

Azuma jemmy test aparatus and winch

Azuma force gauge and readout

Azuma lap top

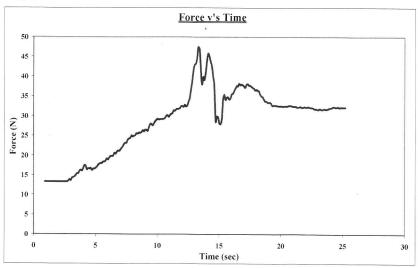
Result Pass or Fail:

PASS

Maximum Force Achieved:

47.5 N

Graph



Tested by:

Nathan Olsen

Date:

1st August 2013

Signatory Signature:

11-0

Signatory Name:

Nathan Olsen

Azuma Design Pty Ltd





AZUMA TESTING REPORT #AZT0222.13

AZT No:

AZT0222.13

Date of Test:

1st August 2013

Australian Standard:

AS 5039

Customer:

The Australian Trellis Company

Product Tested:

Top lock stage 2

Description of Test:

As per stage 1 test, wind winch until failure or 160 degrees rotation has been achieved by apparatus.

Test Equipment Used:

Azuma security door and window grille test rig

Azuma jemmy test aparatus and winch

Azuma force gauge and readout

Azuma lap top

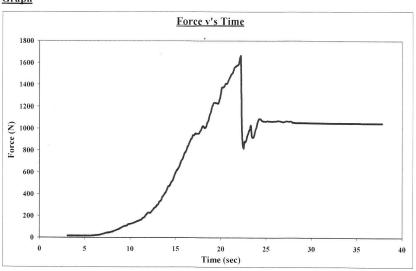
Result Pass or Fail:

PASS

Maximum Force Achieved:

1663.7 N

Graph



Tested by:

Nathan Olsen

Date:

1st August 2013

Signatory Signature:

Signatory Name:

Nathan Olsen

Azuma Design Pty Ltd





AZUMA TESTING REPORT #AZT0222.13

AZT No:

AZT0222.13

Date of Test:

1st August 2013

Australian Standard:

AS 5039

Customer:

The Australian Trellis Company

Product Tested:

Bottom lock stage 1

Description of Test:

Mount test specimen into security door test rig. Set up Azuma jemmy test apparatus as specified by AS5041. Attach Azuma force gauge to winch cable and connect to lap top. Wind winch until failure or 90 degrees rotation has been achieved by aparatus.

Record results of test.

Test Equipment Used:

Azuma security door and window grille test rig

Azuma jemmy test aparatus and winch

Azuma force gauge and readout

Azuma lap top

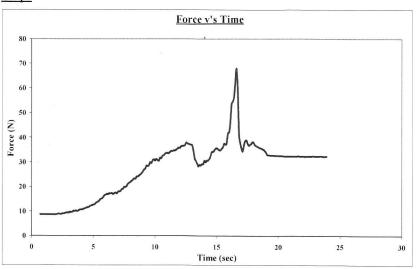
Result Pass or Fail:

PASS

Maximum Force Achieved:

68 N

Graph



Tested by:

Nathan Olsen

Date:

1st August 2013

Signatory Signature:

1-0

Signatory Name:

Nathan Olsen

Azuma Design Pty Ltd





AZUMA TESTING REPORT #AZT0222.13

AZT No:

AZT0222.13

Date of Test:

1st August 2013

Australian Standard:

AS 5039

Customer:

The Australian Trellis Company

Product Tested:

Bottom lock stage 2

Description of Test:

As per stage 1 test, wind winch until failure or 160 degrees rotation has been achieved by apparatus.

Test Equipment Used:

Azuma security door and window grille test rig

Azuma jemmy test aparatus and winch

Azuma force gauge and readout

Azuma lap top

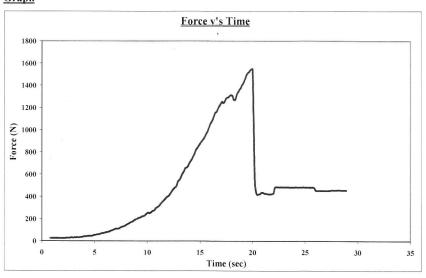
Result Pass or Fail:

PASS

Maximum Force Achieved:

1549 N

<u>Graph</u>



Tested by:

Nathan Olsen

Date:

1st August 2013

Signatory Signature:

Signatory Name:

Nathan Olsen

Azuma Design Pty Ltd





AZUMA TESTING REPORT #AZT0222.13

SLIDING SECURITY SCREEN DOOR

Pull Tests

LOCATION/FORCES	A 150mm max.	B 450mm max.	C 100 x 100mm max.	D	E	PASS	FAIL
HORIZONTAL PULL TEST 2.0 kN	-	-	-	-	-	√	
CENTRE OF INFILL PULL TEST 1.5 kN	-	-	-	-	-	V	
CENTRE OF LOCKING SIDE PULL TEST 1.5 kN	-	-	-	-	-	V	
CENTRE OF NON- LOCKING SIDE PULL TEST 1.5 kN	-	-	-	-	-	V	
CENTRE OF BOTTOM RAIL (SILL EDGE) PULL TEST 2.0 kN CENTRE OF TOP RAIL	-	-	-	-	-	√	
PULL TEST 1.5 kN	-	-	-	-	-	√	

- A Max. size of any gap between Edge of Door and Frame after removal of force (static).
- **B** Max. size of gap at full Deflectional Load (dynamic).
- \mathbf{C} The size of any gap occurring as a result of the test.
- \mathbf{D} Whether any part of the infill broke away completely from the remainder of the door framing as a result of the test.
- **E** Whether the hinges and lock bolts continued to retain the door in a closed position.

Result:	PASSED	
Remarks: _	The test sample satisfied the requirements of the standard.	
Note: Ple	ase see pull test reports on following pages for further detail.	
Azu	ma Design Pty Ltd	





AZUMA TESTING REPORT #AZT0222.13

AZT No: AZT0222.13

Date of Test: 1st August 2013

Australian Standard: AS 5039

<u>Customer:</u> The Australian Trellis Company

<u>Product Tested:</u> Horizontal pull

Description of Test: Mount test specimen into security door test rig. Set

up Azuma pull test aparatus as specified by AS5041. Attach Azuma force gauge to winch cable and connect to lap top. Wind winch until failure or 2000 Newtons force has been achieved by

aparatus. Record results of test.

<u>Test Equipment Used:</u> Azuma security door and window grille test rig

Azuma jemmy test aparatus and winch

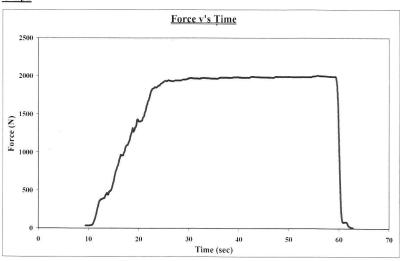
Azuma force gauge and readout

Azuma lap top

Result Pass or Fail: PASS

Maximum Force Achieved: 2007.3 N

Graph



Tested by:

Nathan Olsen

Date:

1st August 2013

Signatory Signature:

NO

Signatory Name:

Nathan Olsen

Azuma Design Pty Ltd





AZUMA TESTING REPORT #AZT0222.13

AZT No: AZT0222.13

Date of Test: 1st August 2013

Australian Standard: AS 5039

<u>Customer:</u> The Australian Trellis Company

Product Tested: Centre infill pull

Description of Test: Mount test specimen into security door test rig. Set

up Azuma pull test aparatus as specified by AS5041. Attach Azuma force gauge to winch cable and connect to lap top. Wind winch until failure or 1500 Newtons force has been achieved by

aparatus. Record results of test.

Test Equipment Used: Azuma security door and window grille test rig

Azuma jemmy test aparatus and winch

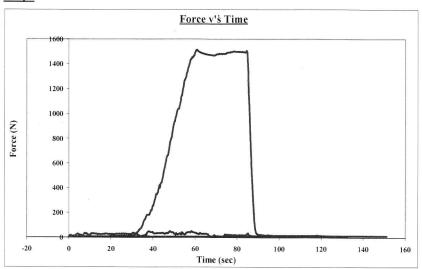
Azuma force gauge and readout

Azuma lap top

Result Pass or Fail: PASS

Maximum Force Achieved: 1513.9 N

Graph



Tested by:

Nathan Olsen

Date:

1st August 2013

Signatory Signature:

Signatory Name:

Nathan Olsen

Azuma Design Pty Ltd





AZUMA TESTING REPORT #AZT0222.13

AZT No:

AZT0222.13

Date of Test:

1st August 2013

Australian Standard:

AS 5039

Customer:

The Australian Trellis Company

Product Tested:

Centre lock pull

Description of Test:

Mount test specimen into security door test rig. Set up Azuma pull test aparatus as specified by AS5041. Attach Azuma force gauge to winch cable and connect to lap top. Wind winch until failure or 1500 Newtons force has been achieved by aparatus. Record results of test.

Test Equipment Used:

Azuma security door and window grille test rig

Azuma jemmy test aparatus and winch

Azuma force gauge and readout

Azuma lap top

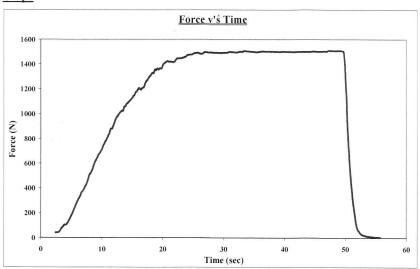
Result Pass or Fail:

PASS

Maximum Force Achieved:

1509.1 N

<u>Graph</u>



Tested by:

Nathan Olsen

Date:

1st August 2013

Signatory Signature:

N-C

Signatory Name:

Nathan Olsen

Azuma Design Pty Ltd





AZUMA TESTING REPORT #AZT0222.13

AZT No: AZT0222.13

Date of Test: 1st August 2013

Australian Standard: AS 5039

<u>Customer:</u> The Australian Trellis Company

Product Tested: Centre non lock pull

Description of Test: Mount test specimen into security door test rig. Set

up Azuma pull test aparatus as specified by AS5041. Attach Azuma force gauge to winch cable and connect to lap top. Wind winch until failure or 1500 Newtons force has been achieved by

aparatus. Record results of test.

<u>Test Equipment Used:</u> Azuma security door and window grille test rig

Azuma jemmy test aparatus and winch

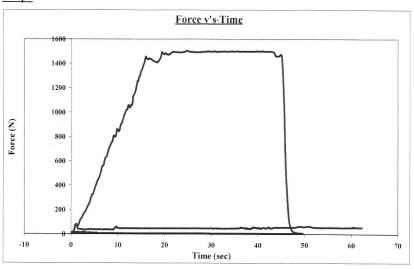
Azuma force gauge and readout

Azuma lap top

Result Pass or Fail: PASS

Maximum Force Achieved: 1503 N

Graph



Tested by:

Nathan Olsen

Date:

1st August 2013

Signatory Signature:

N-0

Signatory Name:

Nathan Olsen

Azuma Design Pty Ltd





AZUMA TESTING REPORT #AZT0222.13

AZT No: AZT0222.13

Date of Test: 1st August 2013

Australian Standard: AS 5039

Customer: The Australian Trellis Company

Product Tested: Bottom edge pull

Description of Test: Mount test specimen into security door test rig. Set

up Azuma pull test aparatus as specified by AS5041. Attach Azuma force gauge to winch cable and connect to lap top. Wind winch until failure or 2000 Newtons force has been achieved by

aparatus. Record results of test.

<u>Test Equipment Used:</u> Azuma security door and window grille test rig

Azuma jemmy test aparatus and winch

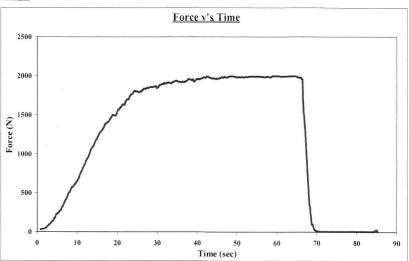
Azuma force gauge and readout

Azuma lap top

Result Pass or Fail: PASS

Maximum Force Achieved: 1999 N

Graph



Tested by:

Nathan Olsen

Date:

1st August 2013

Signatory Signature:

1110

Signatory Name:

Nathan Olsen

Azuma Design Pty Ltd





AZUMA TESTING REPORT #AZT0222.13

AZT No:

AZT0222.13

Date of Test:

1st August 2013

Australian Standard:

AS 5039

Customer:

The Australian Trellis Company

Product Tested:

Top edge pull

Description of Test:

Mount test specimen into security door test rig. Set up Azuma pull test aparatus as specified by AS5041. Attach Azuma force gauge to winch cable and connect to lap top. Wind winch until failure or 1500 Newtons force has been achieved by aparatus. Record results of test.

Test Equipment Used:

Azuma security door and window grille test rig

Azuma jemmy test aparatus and winch

Azuma force gauge and readout

Azuma lap top

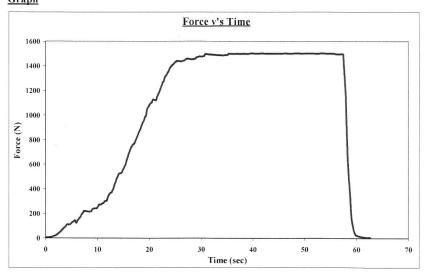
Result Pass or Fail:

PASS

Maximum Force Achieved:

1503.1 N

Graph



Tested by:

Nathan Olsen

Date:

1st August 2013

Signatory Signature:

N-0

Signatory Name:

Nathan Olsen

Azuma Design Pty Ltd





Result

AZUMA TESTING REPORT #AZT0222.13

CONCLUSION

Test

Dynamic Impact test:	PASSED
Lock and Hinge lever test:	PASSED
Pull test:	PASSED
SIGNATORY NAME: Nathan C	Olsen
SIGNATURE:	
SIGINITORE.	
DATE:16 th Aug	ust 2013

Azuma Design Pty Ltd